

22-23 Climate Survey for Campus-based Staff

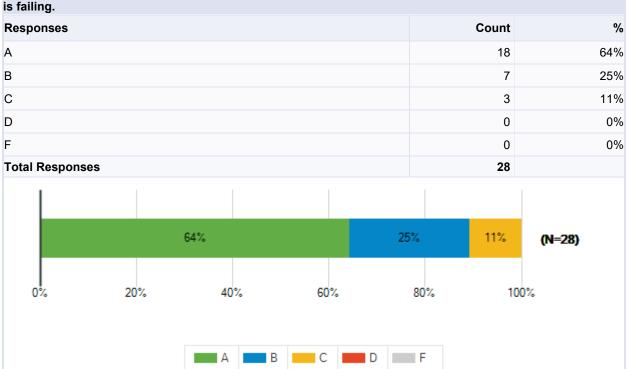
Survey Results

Frost Elementary

Lamar Consolidated ISD February 1 - 22, 2023



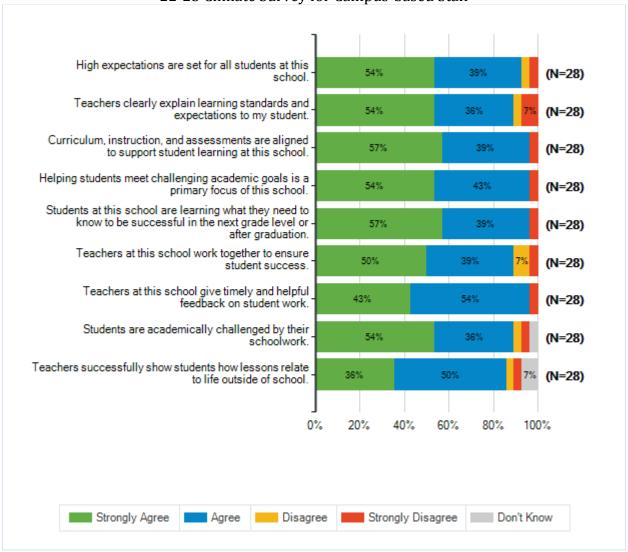
Students receive grades of A, B, C, D or F to report the quality of their work. What grade would you give the overall quality of the education at your school? On this scale, A represents outstanding, C is average and F is failing.



How strongly do you agree or disagree with each of the following statements?

Below are statements about the quality of education your students receive at this school. As you respond, please think about your experiences this school year.

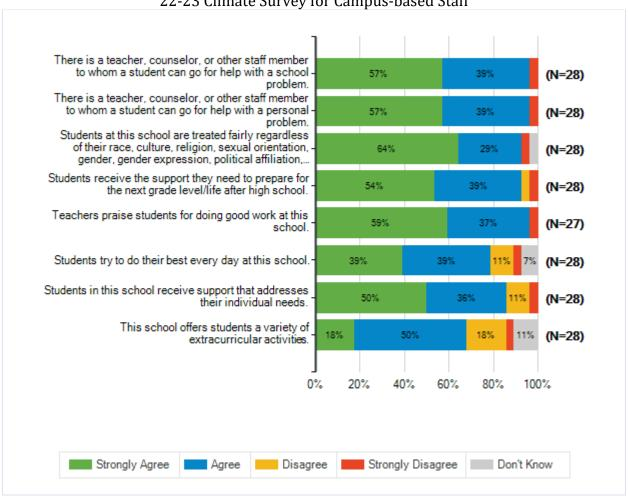
		Strongly Agree	Agree	Disagree	Strongly Disagree	Don't Know	Total Responses
	High expectations are set for	15	11	1	1	0	
(a)	High expectations are set for all students at this school.	54%	39%	4%	4%	0%	28
	Teachers clearly explain	15	10	1	2	0	
(b)	learning standards and expectations to my student.	54%	36%	4%	7%	0%	28
	Curriculum, instruction, and assessments are aligned to	16	11	0	1	0	
(c)	support student learning at this school.	57%	39%	0%	4%	0%	28
	Helping students meet	15	12	0	1	0	
(d)	challenging academic goals is a primary focus of this school.	54%	43%	0%	4%	0%	28
	Students at this school are learning what they need to	16	11	0	1	0	
(e)	know to be successful in the next grade level or after graduation.	57%	39%	0%	4%	0%	28
	Teachers at this school work	14	11	2	1	0	
(f)	together to ensure student success.	50%	39%	7%	4%	0%	28
	Teachers at this school give	12	15	0	1	0	
(g)	timely and helpful feedback on student work.	43%	54%	0%	4%	0%	28
	Students are academically	15	10	1	1	1	
(h)	challenged by their schoolwork.	54%	36%	4%	4%	4%	28
	Teachers successfully show	10	14	1	1	2	
(i)	students how lessons relate to life outside of school.	36%	50%	4%	4%	7%	28



How strongly do you agree or disagree with each of the following statements?

Below are statements about the support students receive at school. As you respond, please think about your experiences this school year.

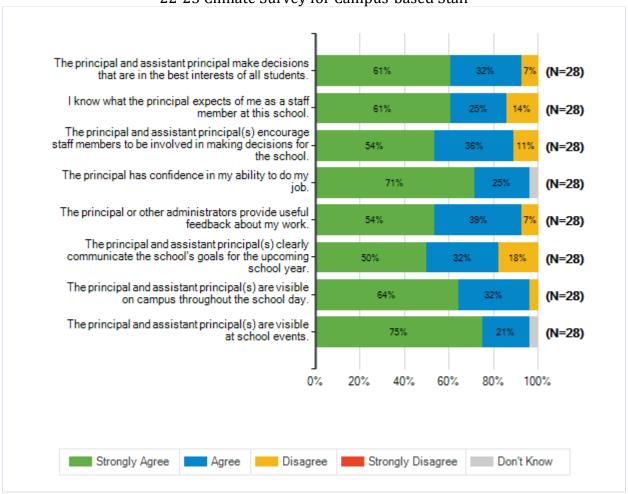
you	ır experiences this school ye	ai.					
		Strongly Agree	Agree	Disagree	Strongly Disagree	Don't Know	Total Responses
	There is a teacher, counselor, or other staff member to	16	11	0	1	0	
(a)	whom a student can go for help with a school problem.	57%	39%	0%	4%	0%	28
	There is a teacher, counselor, or other staff member to whom a student can go for help with a personal problem.	16	11	0	1	0	
(b)		57%	39%	0%	4%	0%	28
	Students at this school are treated fairly regardless of their race, culture, religion, c) sexual orientation, gender, gender expression, political affiliation, physical appearance or ability.	18	8	0	1	1	
(c)		64%	29%	0%	4%	4%	28
	Students receive the support they need to prepare for the	15	11	1	1	0	
(d)	next grade level/life after high school.	54%	39%	4%	4%	0%	28
	Teachers praise students for	16	10	0	1	0	
(e)	doing good work at this school.	59%	37%	0%	4%	0%	27
	Students try to do their best	11	11	3	1	2	
(f)	every day at this school.	39%	39%	11%	4%	7%	28
	Students in this school	14	10	3	1	0	
(g)	receive support that addresses their individual needs.	50%	36%	11%	4%	0%	28
	This school offers students a	5	14	5	1	3	
(h)	variety of extracurricular activities.	18%	50%	18%	4%	11%	28

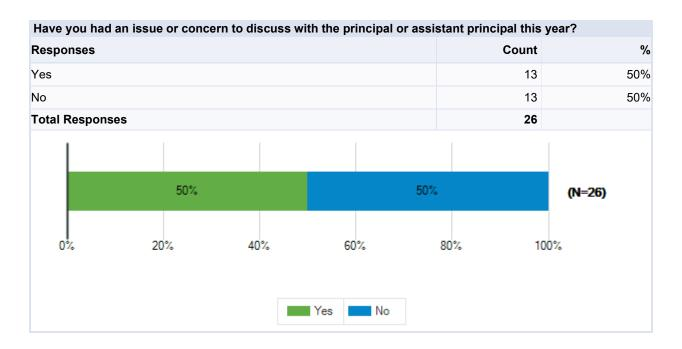


How strongly do you agree or disagree with each of the following statements?

Below are statements related to your school's leadership. As you respond, please think about your experiences this school year.

		Strongly Agree	Agree	Disagree	Strongly Disagree	Don't Know	Total Responses
	The principal and assistant principal make decisions that	17	9	2	0	0	
(a)		61%	32%	7%	0%	0%	28
	I know what the principal expects of me as a staff member at this school.	17	7	4	0	0	
(b)		61%	25%	14%	0%	0%	28
, ,	The principal and assistant principal(s) encourage staff	15	10	3	0	0	
(c)	members to be involved in making decisions for the school.	54%	36%	11%	0%	0%	28
	The principal has confidence in my ability to do my job.	20	7	0	0	1	
(d)		71%	25%	0%	0%	4%	28
	The principal or other	15	11	2	0	0	
(e)	administrators provide useful feedback about my work.	54%	39%	7%	0%	0%	28
	The principal and assistant principal(s) clearly	14	9	5	0	0	
(f)	communicate the school's goals for the upcoming school year.	50%	32%	18%	0%	0%	28
	The principal and assistant principal(s) are visible on	18	9	1	0	0	
(g)	campus throughout the school day.	64%	32%	4%	0%	0%	28
	The principal and assistant	21	6	0	0	1	
(h)	principal(s) are visible at school events.	75%	21%	0%	0%	4%	28

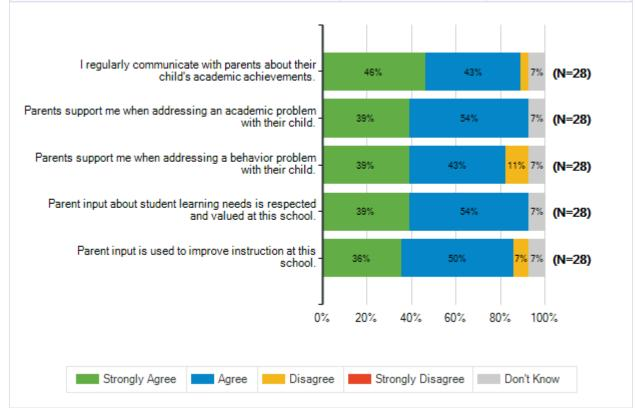




		Strongly	Agree	Disagree	Strongly	Don't Know	Total
		Agree	_	_	Disagree		Responses
	he or she was available to	9	4	0	0	0	
a)	talk to you.	69%	31%	0%	0%	0%	13
	he or she was courteous	9	3	1	0	0	
b)	and listened to your concerns.	69%	23%	8%	0%	0%	13
	he or she responded to	9	3	1	0	0	
c)	your concerns in a professional manner.	69%	23%	8%	0%	0%	13
	he or the received your	6	6	1	0	0	
d)	he or she resolved your concerns.	46%	46%	8%	0%	0%	13
	he or she was cour			691	•	31% (N=13)
	he or she w	as available to	o talk to you	691	6	31% (N=13)
			concerns.	699	6	23% 8% (
							N=13)
	he or she respon		oncerns in a onal manner.	691	6	23% 8% (N=13) N=13)
	he or she respon		onal manner.	691 46%	46	Ì	
	he or she respon	professio	onal manner.			Ì	N=13)
	he or she respon	professio	onal manner.	46%		Ì	N=13) N=13)

How strongly do you agree or disagree with each of the following statements? Below are statements related to family engagement. As you respond, please think about your experiences this school year.

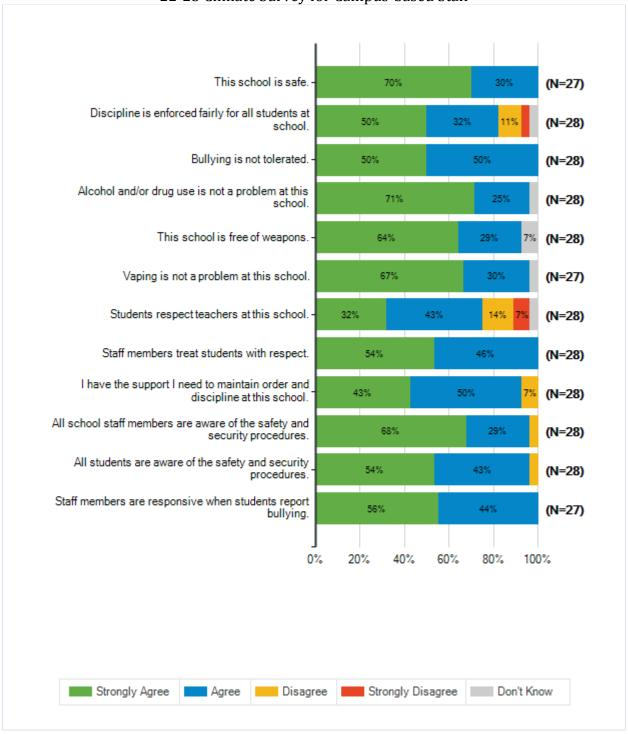
		Strongly Agree	Agree	Disagree	Strongly Disagree	Don't Know	Total Responses
	I regularly communicate with	13	12	1	0	2	
(a)	a) parents about their child's academic achievements.	46%	43%	4%	0%	7%	28
	Parents support me when	11	15	0	0	2	
(b)	addressing an academic problem with their child.	39%	54%	0%	0%	7%	28
	Parents support me when	11	12	3	0	2	
(c)	addressing a behavior problem with their child.	39%	43%	11%	0%	7%	28
	Parent input about student	11	15	0	0	2	
(d)	learning needs is respected and valued at this school.	39%	54%	0%	0%	7%	28
	Parent input is used to	10	14	2	0	2	
(e)	e) improve instruction at this school.	36%	50%	7%	0%	7%	28



How strongly do you agree or disagree with each of the following statements?

Below are statements related to safety and behavior. As you respond, please think about your experiences this school year.

this	s school year.						
		Strongly Agree	Agree	Disagree	Strongly Disagree	Don't Know	Total Responses
		19	8	0	0	0	
(a)	This school is safe.	70%	30%	0%	0%	0%	27
	Discipline is enforced fairly for	14	9	3	1	1	
(b)	all students at school.	50%	32%	11%	4%	4%	28
		14	14	0	0	0	
(c)	Bullying is not tolerated.	50%	50%	0%	0%	0%	28
	Alcohol and/or drug use is not	20	7	0	0	1	
(d)	Alcohol and/or drug use is not a problem at this school.	71%	25%	0%	0%	4%	28
	This school is free of	18	8	0	0	2	
(e)	weapons.	64%	29%	0%	0%	7%	28
	Vaping is not a problem at this school.	18	8	0	0	1	
(f)		67%	30%	0%	0%	4%	27
	Students respect teachers at	9	12	4	2	1	
(g)	this school.	32%	43%	14%	7%	4%	28
	Staff members treat students	15	13	0	0	0	
(h)	with respect.	54%	46%	0%	0%	0%	28
	I have the support I need to	12	14	2	0	0	
(i)	maintain order and discipline at this school.	43%	50%	7%	0%	0%	28
	All school staff members are	19	8	1	0	0	
(j)	aware of the safety and security procedures.	68%	29%	4%	0%	0%	28
	All students are aware of the	15	12	1	0	0	
(k)	safety and security procedures.	54%	43%	4%	0%	0%	28
	Staff members are	15	12	0	0	0	
(I)	responsive when students report bullying.	56%	44%	0%	0%	0%	27

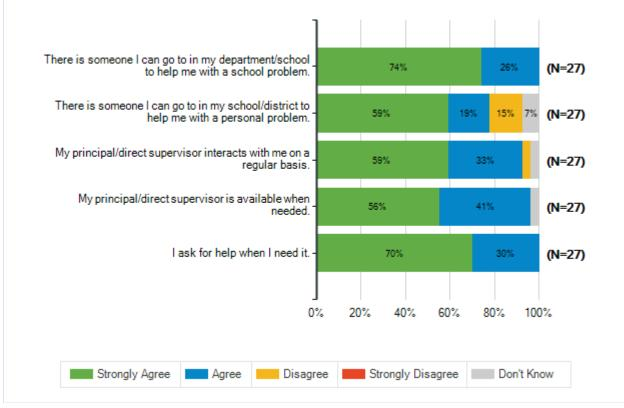


How strongly do you agree or disagree with each of the following statements? Below are statements about how your school operates. As you respond, please think about your experiences this school year. **Strongly** Strongly Total **Agree** Disagree **Don't Know** Disagree **Agree** Responses 14 2 11 0 (a) My instructional materials are in good condition. 28 50% 39% 4% 0% 7% 7 I have the materials I need — 12 8 0 1 (b) such as textbooks, computers 28 and visual aids — to 43% 25% 0% 4% 29% effectively teach my classes. 2 12 13 1 0 (c) My school is kept clean. 28 43% 7% 0% 46% 4% This school is well-10 15 1 0 maintained, with working air (d) conditioning and heat, 28 7% 4% 0% 36% 54% adequate lighting, and wellkept grounds. My instructional materials are in good condition. -50% (N=28)I have the materials I need - such as textbooks. computers and visual aids - to effectively teach my 43% (N=28)My school is kept clean. -43% (N=28)This school is well-maintained, with working air conditioning and heat, adequate lighting, and-54% (N=28)well-kept grounds. 0% 20% 40% 60% 80% 100% Agree Strongly Agree Disagree Strongly Disagree Don't Know

How strongly do you agree or disagree with each of the following statements? Below are statements related to faculty relations and support. As you respond, please think about your experiences this school year. **Strongly** Strongly Total Agree Disagree **Don't Know** Disagree Responses **Agree** 19 8 0 0 Collaboration is encouraged (a) among teachers and staff at 28 68% 29% 4% 0% 0% this school. 20 7 I feel respected and 0 0 (b) supported by the principal 28 and other administrators at 71% 4% 0% 0% 25% this school. 16 10 1 0 1 I feel respected and (c) supported by other teachers 28 57% 4% 36% 4% 0% at this school. 18 8 0 0 (d) I enjoy working at this school. 28 64% 29% 7% 0% 0% Collaboration is encouraged among teachers and staff 68% (N=28)at this school. I feel respected and supported by the principal and 71% (N=28)other administrators at this school. I feel respected and supported by other teachers at 57% (N=28)this school. I enjoy working at this school. 64% (N=28)0% 20% 40% 60% 80% 100% Strongly Agree Agree Disagree Strongly Disagree Don't Know

How strongly do you agree or disagree with each of the following statements? Below are additional statements about staff support. As you respond, please think about your experiences this school year. Strongly Agree Disagree Strongly Disagree Don't Know Responses There is someone I can go to 20 7 0 0 0 0

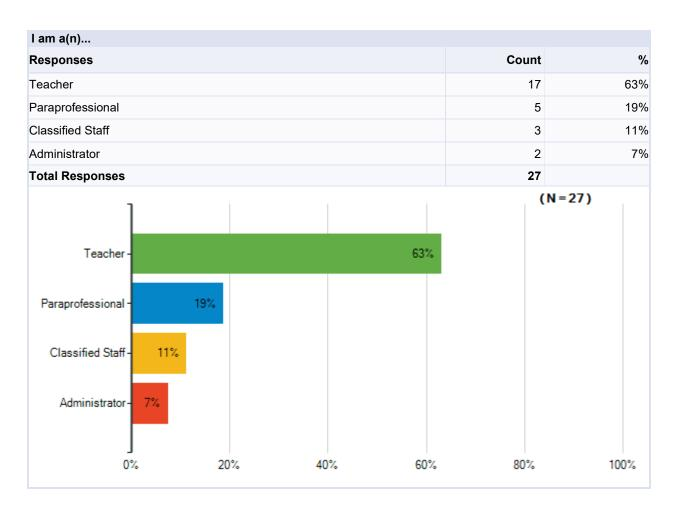
		Strongly Agree	Agree	Disagree	Strongly Disagree	Don't Know	Total Responses
	There is someone I can go to in my department/school to	20	7	0	0	0	
(a)	help me with a school problem.	74%	26%	0%	0%	0%	27
	There is someone I can go to	16	5	4	0	2	
(b)	in my school/district to help me with a personal problem.	59%	19%	15%	0%	7%	27
	My principal/direct supervisor	16	9	1	0	1	
(c)	interacts with me on a regular basis.	59%	33%	4%	0%	4%	27
	My principal/direct cupon door	15	11	0	0	1	
(d)	My principal/direct supervisor is available when needed.	56%	41%	0%	0%	4%	27
		19	8	0	0	0	
(e)	I ask for help when I need it.	70%	30%	0%	0%	0%	27



How strongly do you agree or disagree with each of the following statements? Below are additional statements about the professional development you have received throughout your time with Lamar CISD. **Strongly** Strongly Total Agree Disagree **Don't Know** Disagree **Agree** Responses 0 11 13 0 LCISD offers quality (a) professional development 28 39% 46% 14% 0% 0% opportunities. I have been provided with professional development 10 15 3 0 0 (b) opportunities and/or training to meet the current 28 54% 11% 0% 0% 36% requirements and expectations of my job. 3 0 0 15 10 I feel prepared to meet the 28 needs of my students. 11% 0% 0% 54% 36% 12 12 0 I am provided resources to (d) meet the needs of my 28 43% 43% 11% 0% 4% students. LCISD offers quality professional development 39% 46% 14% (N=28)opportunities. I have been provided with professional development opportunities and/or training to meet the current -36% 54% (N=28)requirements and expectations of my job. I feel prepared to meet the needs of my students. -54% 36% (N=28)I am provided resources to meet the needs of my 43% 43% (N=28)students. 0% 20% 40% 60% 80% 100% Strongly Agree Disagree Strongly Disagree Don't Know Agree

Overall Perceptions of Equity Thinking about Lamar CISD, how strongly do you agree or disagree with each of the following statements? Strongly Strongly **Total** Agree Disagree **Don't Know** Agree Disagree Responses 2 13 12 0 1 All students have equitable (a) access and opportunity to 28 46% 7% 4% 43% 0% succeed. 3 10 12 3 0 The district distributes (b) resources equitably to all 28 36% 43% 11% 0% 11% schools in the district. The district equitably 11 16 0 0 1 represents students and (c) families of diverse 28 39% 57% 0% 0% 4% backgrounds. 10 15 0 0 3 (d) The district treats students equitably. 28 36% 54% 0% 0% 11% 2 0 2 8 16 Curriculum materials are 28 culturally diverse. 29% 57% 7% 0% 7% All students have equitable access and opportunity to 46% (N=28)succeed. The district distributes resources equitably to all 36% (N=28)schools in the district. The district equitably represents students and 39% 57% (N=28)families of diverse backgrounds. The district treats students equitably. -36% 54% (N=28)Curriculum materials are culturally diverse. -29% 57% (N=28)0% 20% 40% 60% 80% 100% Strongly Agree Agree Disagree Strongly Disagree Don't Know

Culture and Climate Thinking about your school, how strongly do you agree or disagree with each of the following statements? Strongly Strongly Total Agree Disagree **Don't Know** Agree Disagree Responses School leaders and staff at 19 9 0 0 0 (a) my student's school are welcoming to families of all 28 32% 68% 0% 0% 0% cultures. School leaders and staff at 9 0 0 19 0 my student's school are 28 welcoming to families of all 68% 32% 0% 0% 0% economic backgrounds. School leaders and staff at 18 10 0 0 0 my student's school are welcoming to families of all 28 64% 36% 0% 0% 0% races/ethnicities. School leaders and staff at 18 10 0 0 0 my student's school are welcoming to families of all 28 64% 36% 0% 0% 0% religions. School leaders and staff at 18 10 0 0 0 my student's school are (e) welcoming to families who 28 64% 36% 0% 0% 0% speak languages other than English. School leaders and staff at my student's school are 68% 32% (N=28)welcoming to families of all cultures. School leaders and staff at my student's school are 68% (N=28)welcoming to families of all economic backgrounds. School leaders and staff at my student's school are 64% 36% (N=28)welcoming to families of all races/ethnicities. School leaders and staff at my student's school are 64% 36% (N=28)welcoming to families of all religions. School leaders and staff at my student's school are welcoming to families who speak languages other than -64% 36% (N=28)English. 0% 20% 40% 60% 80% 100% Strongly Agree Agree Disagree Strongly Disagree Don't Know

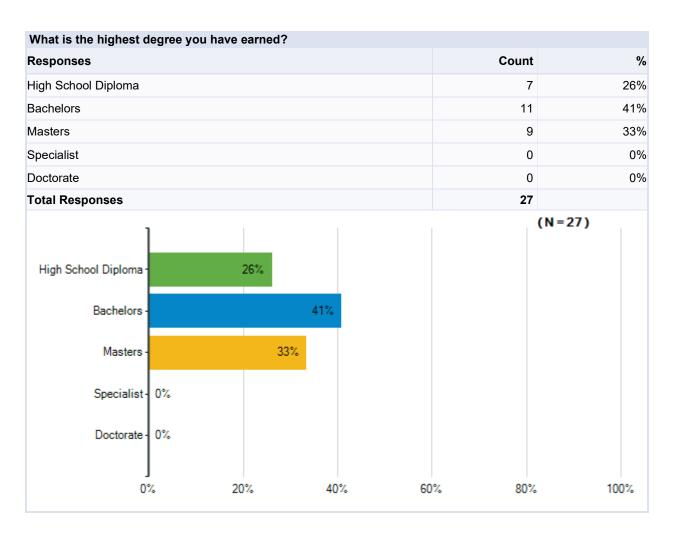


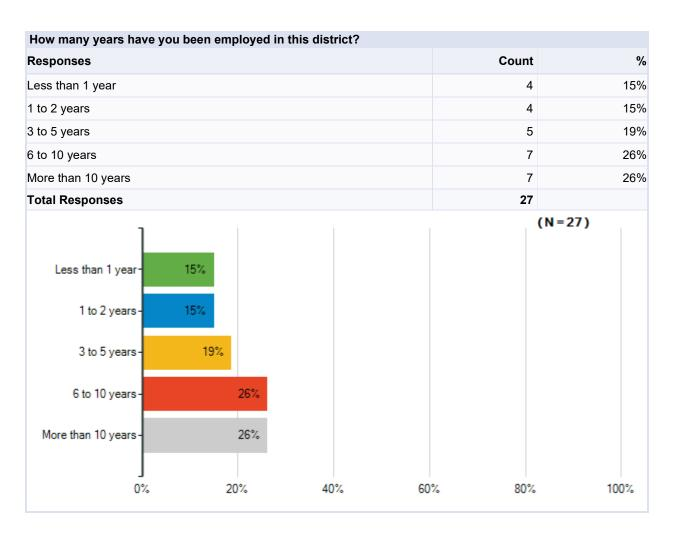
What grade level(s) do you	teacn?			_	
Responses				Count	%
Pre-Kindergarten				2	12%
Kindergarten				6	35%
Grade 1				7	41%
Grade 2				5	29%
Grade 3				6	35%
Grade 4				6	35%
Grade 5				6	35%
Grade 6				0	0%
Grade 7				0	0%
Grade 8				0	0%
Grade 9				0	0%
Grade 10				0	0%
Grade 11				0	0%
Grade 12				0	0%
Total Unique Responses				17	
Total Responses				38	
Pre-Kindergarten - Kindergarten - Grade 1 - Grade 2 - Grade 3 - Grade 4 - Grade 5 - Grade 6 - 0% Grade 7 - 0% Grade 8 - 0% Grade 9 - 0% Grade 10 - 0% Grade 11 - 0%	29% 35% 35% 35% 35%	41%			N = 17)
Grade 12 - 0% 0%	20%	40%	60%	80%	100%

Note: Multiple answers per participant possible. Percentages added may exceed 100 since a participant may select more than one answer for this question.

Responses			C	ount	%
Language Arts				12	71%
Mathematics				7	41%
Science				8	47%
Social Studies				7	41%
Foreign Languages				0	0%
Art, Music, Other Performing Arts				1	6%
Special Education				3	18%
English Language Learners				3	18%
Physical Education				0	0%
Career/Vocational				0	0%
Not Applicable				0	0%
Other (Please specify)				1	6%
Total Unique Responses				17	
Total Responses				42	
Special Education - English Language Learners - Physical Education - 0% Career/Vocational - 0% Not Applicable - 0%	% 18% 18%	41% 47% 41%	71%	(N = 17)	
0%	20%	40%	60%	80%	100%

Note: Multiple answers per participant possible. Percentages added may exceed 100 since a participant may select more than one answer for this question.





Responses			Count	%
Asian			1	4%
Native Hawaiian or Pacific Islander			0	0%
Black or African American			6	22%
Multi-Racial			2	7%
Hispanic or Latino			2	7%
White			16	59%
American Indian and Alaska Native			0	0%
Total Responses			27	
Asian - Native Hawaiian or Pacific Islander - Black or African American- Multi-Racial- Hispanic or Latino-	22%	59%		